

Project Name	
Project #	
Model #	
Type	

# FDD-U066-D03 LED Series

# FEATURES & SPECIFICATIONS

## **DESCRIPTION**

The LED Dusk to Dawn combines optical performance, energy efficiency and versatility to meet the needs of any area. It features a power door for easy maintenance and 3G vibration rated construction. This LED solution provides uniform and energy conscious illumination for municipal streets, commercial and perimeter lighting.





#### Construction

- Durable, die-cast aluminum housing dark bronze polyester powder-coat finish
- Twist-lock photocell included

#### Recommended use

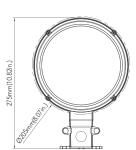
- General Area Illumination
- Entryways & Pathways
- Yards & Loading Docks

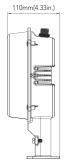
#### **Electrical**

- Input Voltage: 120-277V
- Operating Temperature Range: -40°C - + 45°C (-40°F - + 113°F)

#### Listing

- cULus Listed
- Suitable for wet locations







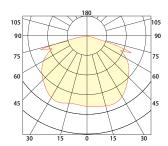




### **ACCESSORIES**



#### **PHOTOMETRICS**



# ORDERING INFORMATION

# EXAMPLE: FDD-U066-D03-050-27V-50K-PPO-SG

Series	Wattage (Lumens)	Input Voltage	Temperature	Options	Finish	Mounting
1a. FDD-U066-D03	2a. 027 (27W; 3,520lm)	3a. 27V	4a. 40K (4000K)	5a. Blank	6a. D	7a. PB
	2b. 040 (40W; 5,200lm)		4b. 50K (5000K)	5b. P0	6b. B	
					6c. SG	

\*If you do not see an option you would like please inquire directly and we will work to accommodate your needs. \*

3a. 100 - 277V input voltage

5a. leave blank in not needed

5b. 120-277V Photocell

6a. Dark Bronze

6b. Black 6c. Silver Gray

7a. Included

\*Please note this specification sheet is considered to be business promotional material and not used for product listing identification purposes\*

\*All of the products and specifications can change without prior notice\*